V2403C Series

Intel® 7th Gen Core™/Celeron® Industrial IoT embedded computers with power ignition control, 2 Mini PCIe expansion slots for wireless, SMA connectors



Features and Benefits

- Intel® Celeron®/Intel® Core™ i3/i5/i7 high performance network video recorder for rolling stock applications
- Multiple interfaces: Dual display (HDMI, DP), 4 serial ports, 4 GbE ports, 4 DIs, 4 DOs, 4 USB, and 2 Mini PCIe slots for wireless
- Power management with Ignition on/off delay (externally accessible rotary switch)
- E1 Mark, ISO 7637-2, and MIL-STD-810G compliant
- Compliant with EN 50121-4

Certifications



Introduction

The V2403C Series embedded computers are built around an Intel® Core™ i7/i5/i3 or Intel® Celeron® high-performance processor and come with up to 32 GB RAM, one mSATA slot, and two HDD/SSD for storage expansion. The computers are compliant with EN 50121-4, E1 mark, and ISO-7637-2 standards making them ideal for rail-wayside and in-vehicle applications.

V2403C computers are equipped with a rich set of interfaces including 4 gigabit Ethernet ports, 4 RS-232/422/485 serial ports, 4 DIs, 4 DOs, and 4 USB 3.0 ports. In addition, they are also provided with 1 DisplayPort output and 1 HDMI output with 4K resolution.

Reliable connections and good power management are key to in-vehicle applications. The computers are provided with 2 mPCle wireless expansion slots and 4 SIM-card slots to establish redundant LTE/Wi-Fi connectivity. In terms of power management, startup and shutdown delay mechanisms help in avoiding system malfunction and damage.

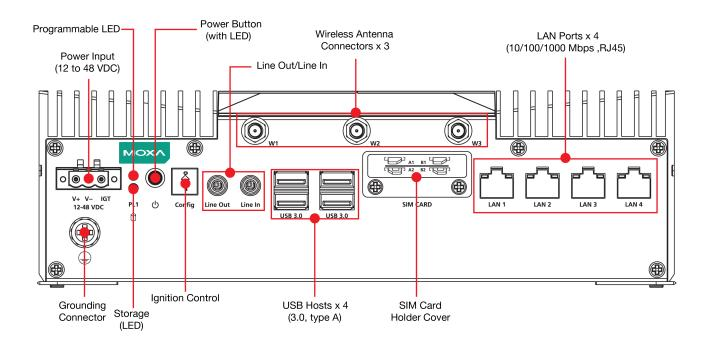
Power Management With Ignition Control Switch

The V2403C computers come with power management capability that uses an externally accessible rotary switch on the front panel. You can use the switch to configure power ignition on/off delays in the computer for in-vehicle applications. This feature is vital to protect the computer against high/low pulses and waveforms, ensure longevity of batteries, and complete data preservation prior to an unplanned shutdown.

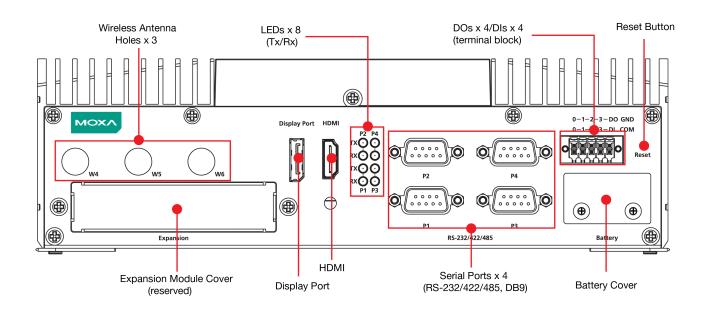


Appearance

Front View



Rear View



Specifications

Computer CPU V2403C-KL1-T: Intel® Celeron® 3965U processor (2M Cache, 2.2 GHz) V2403C-KL3-T: Intel® Core™ i3-7100U processor (3M Cache, 2.4 GHz) V2403C-KL5-T: Intel® Core™ i5-7300U processor (3M Cache, 2.6 GHz) V2403C-KL5-T: Intel® Core™ i7-7600U processor (4M Cache, 2.8 GHz) Storage Slot 2.5-inch HDD/SSD slots x 2 mSATA slots x 1 Supported OS Linux Debian 9 Windows 10 Embedded IoT Ent 2019 LTSC 64-bit



System Memory Slot	SODIMM DDR4 slot x 2				
DRAM	32 GB max				
Graphics Controller	Celeron Model: Intel HD Graphics 610 i3/i5/i7 Models: Intel HD Graphics 620				
Computer Interface					
Ethernet Ports	Auto-sensing 10/100/1000 Mbps ports (RJ45 connector) x 4				
Serial Ports	RS-232/422/485 ports x 4, software selectable (DB9 male)				
Digital Output	DOs x 4				
Digital Input	DIs x 4				
USB 3.0	USB 3.0 hosts x 4, type-A connectors				
Audio Input/Output	Line in x 1, Line out x 1, 3.5 mm phone jack				
Video Output	HDMI x 1, HDMI connector (standard) DP x 1, DisplayPort connector (standard)				
Wi-Fi Antenna Connector	RP-SMA x 3				
Cellular Antenna Connector	SMA x 2 (optional)				
GPS Antenna Connector	SMA x 1, (optional)				
Expansion Slots	mPCle slots x 2				
SIM Format	Micro				
Number of SIMs	4				
Digital Inputs					
Connector	Screw-fastened Euroblock terminal				
I/O Mode	DI				
Isolation	3k VDC				
Sensor Type	Wet contact (NPN or PNP) Dry contact				
Dry Contact	Logic 0: Short to GND Logic 1: Open				
Wet Contact (DI to COM)	Logic 0: 0 to 3 VDC Logic 1: 10 to 30 VDC				
Digital Outputs					
Connector	Screw-fastened Euroblock terminal				
Current Rating	200 mA per channel				
I/O Туре	Sink				
Voltage	0 to 30 VDC				
Isolation	3k VDC				



LED Indicators

LED Indicators				
System	Power x 1 Storage x 1			
LAN	2 per port (10/100/1000 Mbps)			
Serial	2 per port (Tx, Rx)			
Serial Interface				
Baudrate	50 bps to 115.2 kbps			
Connector	DB9 male			
ESD	Contact: 6 kV; Air: 8 kV (level 3)			
Isolation	2 kV			
Data Bits	5, 6, 7, 8			
Flow Control	RTS/CTS, XON/XOFF, ADDC® (automatic data direction control) for RS-485, RTS Toggle (RS-232 only)			
Parity	None, Even, Odd, Space, Mark			
Stop Bits	1, 1.5, 2			
Serial Signals				
RS-232	TxD, RxD, RTS, CTS, DTR, DSR, DCD, GND			
RS-422	Tx+, Tx-, Rx+, Rx-, GND			
RS-485-2w	Data+, Data-, GND			
RS-485-4w	Tx+, Tx-, Rx+, Rx-, GND			
Power Parameters				
Input Voltage	12 to 48 VDC			
Power Connector	Terminal block			
Power Consumption (Max.)	70 W (max.)			
Power Ignition Control				
Switch Type	Rotary (front panel)			
Switch Settings	Setting 0: IGT function disabled Setting 1: PWR ON delay: 0.5 sec; PWR OFF delay: 30 sec Setting 2: PWR ON delay: 1 sec; PWR OFF delay: 30 sec Setting 3: PWR ON delay: 1 sec; PWR OFF delay: 60 sec Setting 4: PWR ON delay: 2 sec; PWR OFF delay: 60 sec Setting 5: PWR ON delay: 2 sec; PWR OFF delay: 90 sec Setting 6: PWR ON delay: 3 sec; PWR OFF delay: 90 sec Setting 7: PWR ON delay: 3 sec; PWR OFF delay: 150 sec Setting 8: PWR ON delay: 4 sec; PWR OFF delay: 180 sec Setting 9: PWR ON delay: 5 sec; PWR OFF delay: 180 sec			
Physical Characteristics				
Housing	Aluminum			
IP Rating	IP20			
Dimensions (without ears)	250 x 75 x 150 mm (9.84 x 2.95 x 5.91 in)			

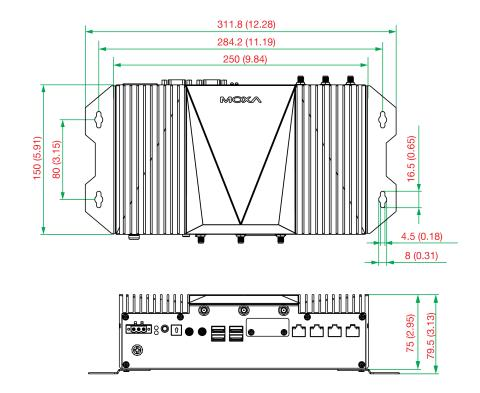


Weight	2,500 g (5.51 lb)			
Installation	Wall mounting (standard)			
Environmental Limits				
Operating Temperature	-40 to 70°C (-40 to 158°F)			
Storage Temperature (package included)	-40 to 85°C (-40 to 185°F)			
Ambient Relative Humidity	5 to 95% (non-condensing)			
Standards and Certifications				
EMI	CISPR 32, FCC Part 15B Class A			
EMS	IEC 61000-4-2 ESD: Contact: 6 kV; Air: 8 kV IEC 61000-4-3 RS: 80 MHz to 1 GHz: 20 V/m IEC 61000-4-4 EFT: Power: 2 kV; Signal: 2 kV IEC 61000-4-5 Surge: Power: 2 kV IEC 61000-4-6 CS: 10 V IEC 61000-4-8 PFMF			
EMC	EN 55032/35			
Safety	EN 62368-1, IEC 62368-1, UL 62368-1			
Railway	EN 50121-4			
Shock	IEC 60068-2-27, IEC 61373, MIL-STD-810G			
Vibration	IEC 60068-2-64, IEC 61373, MIL-STD-810G			
Declaration				
Green Product	RoHS, CRoHS, WEEE			
MTBF				
Time	464,506 hrs			
Standards	Telcordia (Bellcore), GB			
Warranty				
Warranty Period	3 years			
Details	See www.moxa.com/warranty			
Package Contents				
Device	1 x V2403C Series computer			
Installation Kit	2 x SSD/HDD trays 1 x clamp for HDMI cable 1 x wall-mounting kit			
Documentation	1 x quick installation guide 1 x warranty card			



Dimensions

Unit: mm (inch)



Ordering Information

Model Name	CPU	Memory (built-in)	Optional OS Storage (mSATA)	Optional SSD/HDD	USB Ports	Power Input	Operating Temp.	Conformal Coating
V2403C-KL1-T	Intel® Celeron® 3965U	-	1	2	4 x USB 3.0 (type A)	12 to 48 VDC (Terminal Block)	-40 to 70°C	-
V2403C-KL3-T	Intel® Core™ i3-7100U	-	1	2	4 x USB 3.0 (type A)	12 to 48 VDC (Terminal Block)	-40 to 70°C	-
V2403C-KL5-T	Intel® Core™ i5-7300U	-	1	2	4 x USB 3.0 (type A)	12 to 48 VDC (Terminal Block)	-40 to 70°C	-
V2403C-KL7-T	Intel® Core™ i7-7600U	-	1	2	4 x USB 3.0 (type A)	12 to 48 VDC (Terminal Block)	-40 to 70°C	-

Accessories (sold separately)

Cables	
CBL-PJTB-10	Non-locking barrel plug to bare-wire cable
Wi-Fi Wireless Modules	
V2400-WLAN22-AC	SparkLAN WPEQ-261ACNI (BT) Wi-Fi mini card, 4 black screws
V2400 Cover-DB9	Dual DB9 expansion cover, 4 male hex standoff spacer pillars
V2406C TPM2.0 Module	SLB9665XT2.0 TPM 2.0 module without conformal coating
Cellular Wireless Modules	
V2403C-LTECat4-AP	Telit LE910C4 LTE Cat. 4 mini card for the Asia-Pacific region, 3 SMA antenna cables
V2403C-LTECat4-EU	Telit LE910C4 LTE Cat. 4 mini card for Europe, 3 SMA antenna cables
V2403C-LTECat4-NF	Telit LE910C4 LTE Cat. 4 mini card for North America, 3 SMA antenna cables



 $\ensuremath{\textcircled{}^{\circ}}$ Moxa Inc. All rights reserved. Updated May 03, 2022.

This document and any portion thereof may not be reproduced or used in any manner whatsoever without the express written permission of Moxa Inc. Product specifications subject to change without notice. Visit our website for the most up-to-date product information.

